

### Nurturing Creativity through Visual Arts Activities

Wong So Lan (CCA)



### Art is play: A central role in learning and developing creativity



#### Art is play: A central role in learning and developing creativity

- All children are creative. It will be spontaneous in their creative play which you should have experience.
- As art is play, Imaginative art experiences through playful activities help us get to better creative solutions. It plays a central role in learning and development also.
- The presentation will share some playful and imaginative learning activities. You will have a chance to taste one.



### **A Vocal Painting** Method 1






#### **Further discovery**

Method 2

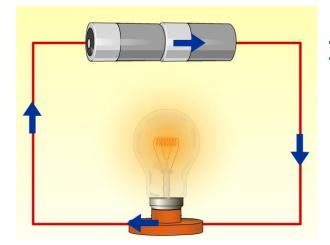


+

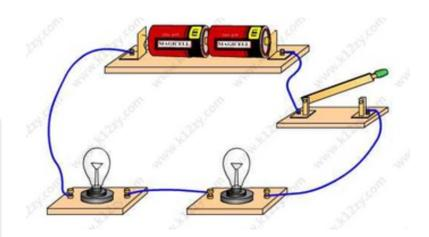





### + A lighted card / drawing



#### 1. 簡單的閉合電路 (close circuit)



#### 2.串聯電路 (series circuit)



## + A lighted card / drawing


Create a card / drawing with light(s). Materials are as follows:

- 1. A roll of copper foil tape
- 2. One pack of LED bulbs
- 3. CR2032 lithium battery
- 4. Drawing paper

of Hong Kong Library

or publication or further reproduction.

The Education University Sign pan / marker









Good Day ")

# Make a drawbot



- 1 motor
  Sign pen / marker
- 1 battery case
  White newspaper
- 1 roll of tape






# **Create a Stop Motion**

# A camera / mobile phone A tripod (required)

A notebook











# Showcases (2018-19)

5-10-2018
G4_P6_GS_簡單機械
Simple machines
G5_P6_MA_繡曲線
Embroidery curve
G6_P6_CHI_步移法
Writing by walking

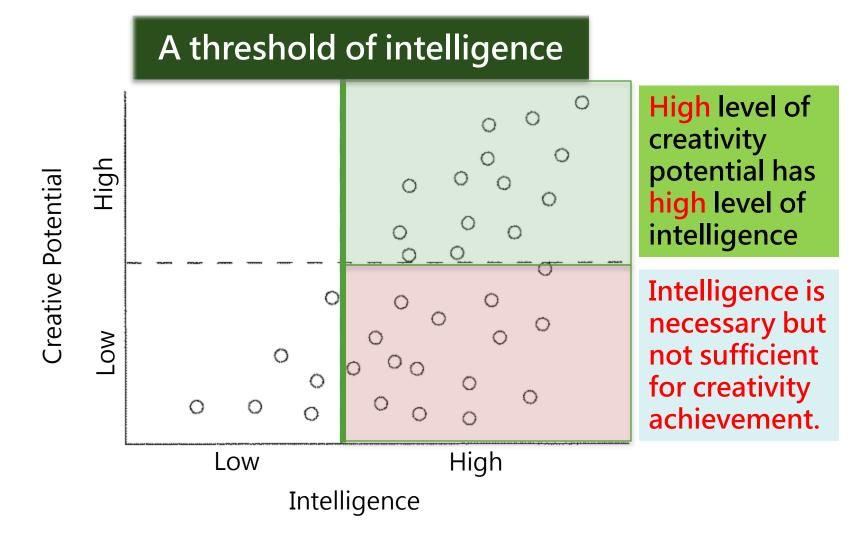


Fig1.1 Scatterplot showing that creative potential is more likely to be high with high intelligence

The Education University of Hong Kong Library For private study or research only. Not for publication or further reproduction.

(Runco, 2007, p.7)

# Unconscious painting

- Dot, line, face creation
- Material: drawing paper, sign pen/ marker
- 1. Choose 1 pen draw 20 dots
- 2. Use a straight / curve lines to connect the dots
- 3. Move the paper, imagine an image (face) within the lines



# Unconscious painting


#### 4. Use primary & secondary color to fill the image





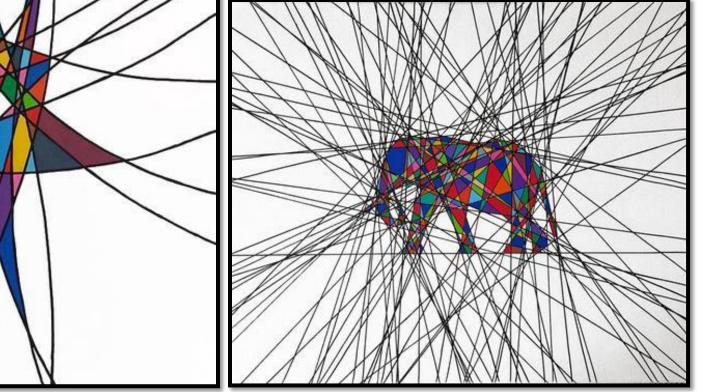
For private study or research only. Not for publication or further reproduction. Colour Wheel





#### **Julien Wenger**

https://www.artpeoplegallery.com/julien-



4. Use primary & secondary color to fill the image

For private study or research only. Not for publication or further reproduction.

#### + End of the presentation

