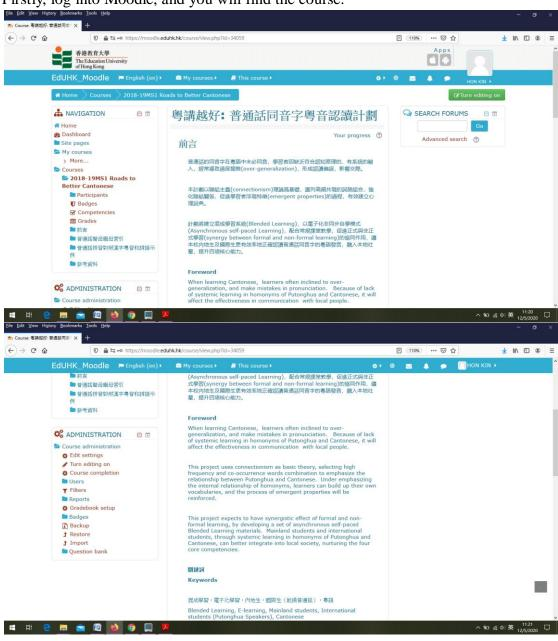
## (T0216) 粵講越好:普通話同音字粤音認讀計劃 (Roads to Better Cantonese: A Reading Program for Homonyms of Putonghua and Cantonese)

Steps for using this Moodle course:

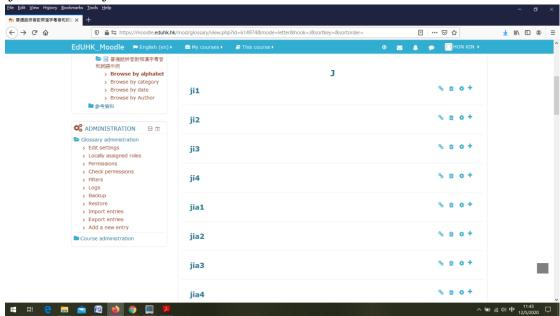
Firstly, log into Moodle, and you will find the course:



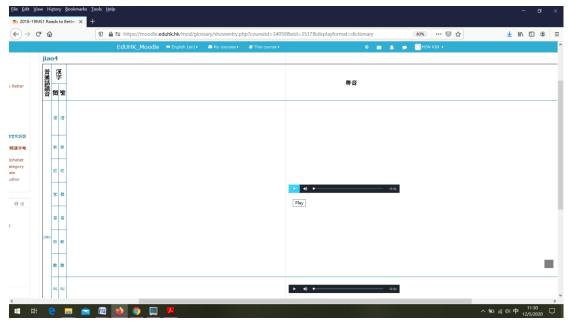
Then, please click the index, for example, clicking the Putonghua's consonant "j":



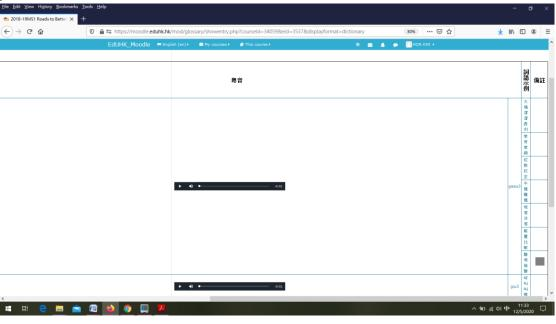
At the category "J", all consonants in "j" are listed out, here we scroll down and select "jiao 4" under "j":



At the left, you can see the Traditional and Simplified Chinese characters, in the middle, you can click the "play' icon to listen to the Cantonese pronunciation of the characters.



At the right, the examples of the words are listed. And there are Putonghua and Cantonese phonetics included in the table for helping students learn the correct pronunciation.



Students can go back to main menu for further self-learning through this Moodle course at their own pace.

